Panasonic ideas for life

PT-LB80 Series

LCD Projectors

PT-LB80NTE PT-LB80E PT-LB75NTE PT-LB75E PT-LW80NTF



Elegant Styling, All-Round Versatility





faircom media GmbH • Biggestr.43 • D-57462 Olpe Tel.: +49 (0) 2761 8396 0 • Fax: +49 (0) 2761 8396 70 info@faircom-media.de • www.faircom-media.de

Style, Features and Convenience

Panasonic's new PT-LB80 Series LCD projectors are ideal for anyone who wants an easy-to-use projector but doesn't want to compromise on image quality and performance. The highly advanced dust-resistant design minimises image degradation by reducing the entry of dust into the unit. The design includes "gapless" touch-sensor controls on the top panel and an airtight struc-

ture that concentrates the air intake into a single location. Panasonic's original Daylight View 4 feature provides bright, crisp images even in brightly lit conditions. The network models*1 also include an easy-to-use wireless function. In short, the PT-LB80 Series incorporates the unique essence and versatility of Panasonic projector technologies while maintaining an elegant design.

1 PT-LB80NTE/LB75NTE/LW80NTE



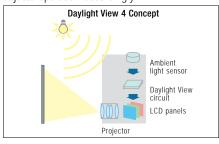
Dust-Resistant Design and Full-Featured Performance

Dust-Resistant Structure Minimises Image Degradation

After a projector has been used for some time, dust particles that have entered the interior accumulate on the optical components and lower performance. The PT-LB80 Series prevents this with a unique dust-resistant design. This totally redesigned package has touch-sensor controls that eliminate the gaps around conventional buttons and a lens cover. The design also incorporates a cover that protects the zoom/focus ring when not in use. These features combine to help reduce dust entry. Inside the projector, the airflow is efficiently controlled by a structure that reduces contact between external air and the optical components. This all works together with the high-performance Micro Cut Filter to minimise image degradation.

Daylight View 4 Offers Clear, Crisp Images Even in Bright Surroundings*2

The PT-LB80 Series features Panasonic's Daylight View 4 technology. Sharp edges are achieved with the new "Edge Enhancer Control" and "Gamma Curve Control." Remarkable detail is provided and perceived brightness and contrast are enhanced, so images appear crisp, vivid, 3-dimensional and easy to see even in brightly lit rooms. Daylight View 4 also includes a built-in ambient light sensor that automatically detects room brightness and adjusts operation accordingly.



Wide Images (PT-LW80NTE)

The PT-LW80NTE features wide-aspect LCD panels, which allow native reproduction of WXGA (1,280 x 800) images from a computer. This provides a visually powerful display of wide-screen images from DVD sources, as well as wide-screen images from wide-aspect computers, which is already the mainstream.









Daylight

Touch-sensor controls on the top

A zoom/focus ring cover and

Micro Cut Filter

Daylight View 4



Simulated image with Daylight View 4 turned off. Overall contrast appears lower, and images in dark areas cannot be seen.





Simulated image with Daylight View 4 turned on. Detail, depth, brightness and contrast over the entire image are



Wide Images





When projecting images from a source with a wide aspect ratio onto a 4:3 screen, the projector reduces the image to use only 75% of the screen area. Also, wide-screen projection makes it possible to display larger images where the room for the screen height is limited.

² There is no actual change in the rated brightness or contrast

Versatile Wireless Presentation

Easy Wireless Projection

With the wireless capability of the PT-LB80NTE/LW80NTE/LB75NTE, you don't need cables to connect a PC, either Windows® or Mac®. That means it's easy to bring in a laptop (with a wireless LAN function) and deliver a smooth, hassle-free presentation. You can make the connection settings quickly and easily using the supplied Wireless Manager ME 5.0 software. When the presentation is finished, Wireless Manager restores the PC to its previous LAN settings, so the PC is ready to reconnect to your LAN.

Multi Live Mode: Wireless Projection from Multiple PCs

The network models (PT-LB80NTE/LW80NTE/LB75NTE) provide a host of convenient wireless functions, including Live mode and Multi-Live mode. In Live mode, the image projected is identical to the image seen on the PC screen. In Multi-Live mode, you can wirelessly connect with multiple PCs.

Other wireless functions include Wireless Prompter (Secondary Display Transmission), selective area transmission, and a 16-window index style that lets you project images from up to 16 PCs at the same time. Wireless transmission is possible from one PC to a maximum of eight projectors at a time.

Selective Area Transmission

By circling any area of the image, you can specify the necessary information to enlarge and display that area on the projection screen.

Projector Signal Map

The signal map graphically shows the strength of wireless connection signals. This is convenient, for example, when several projectors are being used in adjacent school classrooms because it lets the user know which projector is to be used.

Extended Mac OS X Compatibility

In addition to its Windows Vista $^{\circ}$ compatibility, Wireless Manager ME 5.0 is fully compatible with Mac OS X 10.4/10.5.* *3

3 Except for the Wireless Prompter (Secondary Display Transmission) function.

Easy Wireless Projection



Wireless Manager Control Panel (Launcher)



To begin wireless projection, simply use the control panel (launcher) displayed in the PC window.



Virtual Remote Control

The same graphics used on the projector's remote control can be displayed on the PC screen. This makes it easy to operate the projector right from the PC, without having to use the remote control.



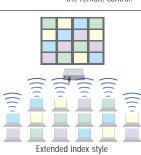
Multi Live Mode



Four-window style



Index style (Four thumbnails)



(16 thumbnails)

Selective Area Transmission



Projector Signal Map



Extended Mac OS X Compatibility





To use wireless functions, a PC is required that meets the conditions given below.

is recommended when using Live mode)

Windows OS:

Microsoft[®] Windows[®] 2000 Professional, Windows[®] XP Professional, Windows[®] XP Home Edition, Windows[®] XP Tablet PC Edition, Windows Vista™ Ultimate 32-bit, Windows Vista™ Business 32-bit, Windows Vista™ Home Premium 32-bit, Home Basic

 $\label{eq:continuous} 32\text{-bit}$ CPU: $\text{Intel}^{\otimes} \text{ Pentium}^{\otimes} \text{ III 800 MHz or higher, or other compatible processor (1 GHz or higher)}$

Memory: 256 MB or more

Free hard disk space: 60 MB or more

Hardware conditions: CD-ROM drive or DVD drive (for software installation and viewing the user's manual)
Web browser: Internet Explorer 6.0 or later, or Netscape Communicator 7.0 or later.

Mac OS:

S: Apple Mac OS X 10.4 and OS X 10.5

CPU: 1-GHz or higher PowerPC G4, or 1.8-GHz or higher Intel® Core™ processor.

Memory: 256 MB or more (512 MB or high is recommended)

Free hard disk space: 60 MB or more

Hardware conditions: CD-ROM drive or DVD drive (for software installation and viewing the user's manual).

Built-in IEEE 802.11b/g wireless LAN adapter must be installed and running normally.

Web browser: Safari 2.0 or later

Fase of Use

Elegant, Compact Design

The PT-LB80 Series has a sleek and elegant appearance that matches its high-performance capabilities. The projector blends well with virtually any room interior, whether it is placed on a desktop or mounted on the ceiling. At 2.96 kg, its light weight and compact design also make it easy to move around.



Quiet Operation


The PT-LB80 Series' operating noise is reduced to 29 dB,*4 which minimises noise interruptions during meetings or lectures.

Quick Operation

- Three-Second Speed Start: With Speed Start, the image appears in about three seconds after you press the power button.
- Auto Search: When a source is connected and you switch the unit on, it automatically detects what kind of source is connected and begins projection.
- Real-Time Keystone Correction: The projector automatically senses if you adjust its angle (vertical direction) during operation and instantly makes whatever keystone correction is necessary for optimum viewing.
- Direct Power Off: Because the cooling fan keeps operating until the lamp is cooled, you can disconnect the power cable and move the projector as soon as your presentation is finished, or turn off the room's main power when the unit is mounted on the ceiling.

Ceiling-Installation Capability

The projector can be permanently installed on the ceiling by using the optional ET-PKB80 ceiling mount bracket.





Two remote control receptors are located on both the front and back for a wider operation range.

Equipped with two computer (RGB) inputs. The computer (RGB) 2 IN can be switched to computer (RGB) 1 OUT for loop-through monitoring.

Security anchor

Abundant Connection Terminals

Designed for versatility, each projector comes equipped with a host of connection terminals. The RS-232C specifications are the same as in previous Panasonic models, so replacement is quick and easy.

Easy Lamp Replacement from the Rear

For easier maintenance, you can replace the lamp from the rear. The lamp is easily replaced even after the projector is installed on the ceiling.



Easy-to-Use Remote Control

The control range and distance have been extended compared to previous models, and the buttons are now larger and easier to use.









PT-LB80E PT-I B75F



Equipped with two transmitters for an extended remote control range.

Other Valuable Features

- · Anti-theft features: Security anchor, user password, control panel lock and text superimposing
- Index Window
- · Auto power off
- HDTV compatibility
- Picture mode selection
- (standard/dynamic/natural) · Blackboard mode allows you to project images onto an ordinary classroom or con-
- ference room blackboard 3x digital zoom
- AV mute
- Selectable 17-language on-screen menu

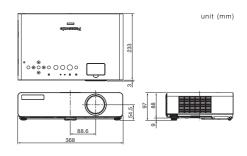


A soft carrying bag is supplied.

Optional Accessories



Dimensions





All PT-LB80 Series projectors are carefully manufactured at the Panasonic factory in Japan, under strict quality control. This is another, very important advantage of a Panasonic projector.

Ecology-Conscious Design

Panasonic works from every angle to minimise environmental impact in the product design, production and delivery processes, and in the performance of the product itself over its life cycle. The PT-LB80 Series reflects the following ecological considerations.

- Lead-free solder is used to mount components to the printed circuit boards.
- No halogenated flame retardants are used in the cabinet.
- No styrofoam is used in the packing materials.
- Lead-free glass is used for the lens

Specifications (The specifications and design are subject to change without notice as product development proceeds.)

Models		PT-LB80NTE	PT-LB80E	PT-LB75NTE	PT-LB75E	PT-LW80NTE	
Power supply				100-240 V AC, 50/60 Hz	•		
Power consumption			300 W (App	orox. 4 W in standby mode with	fan stopped)		
LCD panel	Panel size	0.63" (16 mm) diagonal, 4:3 aspect ratio, MLA		0.63" (16 mm) diagonal, 4:3 aspect ratio		0.59" (15 mm) diagonal, 16:10 aspect ratio, MLA	
	Display method		Transparent LCD panel (x 3, R/G/B)				
	Drive method	Active matrix					
	Pixels	1,024 x 768 (x 3) 1,280 x 800 (x 3)					
Lens			1:1.2), manual focus, 18.8–22.56 mm	Manual zoom (1:1-1:1.2), manual fo F 1.65-1.93, f 18.53-22.18 mn			
Throw ratio			1.4-	1.7:1		1.5-1.8:1	
Lamp			220 W UHM™ lamp				
Projection size (diagonally)			33–300 inches 33–300 inches (4:3 aspect ratio) (16:10 aspect ratio)				
Colours		Full colour (16,777,216 colours)					
Brightness*1		3,200 lumens 2,600 lumens					
Centre-to-corner uniformity*1		5,255	3,200 failletis 2,000 failletis 5,500 failletis				
Contrast ratio*1			500.1 (full on /full off)				
Resolution (RGB)			1 024	x 768*2		1.280 x 800*3	
Scanning frequency	RGB			ontal: 15–91 kHz, Vertical: 50-	-85 Hz	1,255 x 000	
ocanning requertoy	YP _B P _R	480i (525i): fн 15.75 kHz; fv 60 480p (525p): fн 31.5 kHz; fv 50	480i (525i): fh 15.75 kHz; fv 60 Hz 576i (625i): fh 15.63 kHz; fv 60 Hz 720p (750p): fh 45.00 kHz; fv 60 Hz 10		45.00 kHz; fv 60 Hz 1080i	(1125i): fn 33.75 kHz; fv 60 Hz (1125i): fn 28.13 kHz; fv 50 Hz	
	S-Video/Video		NTSC, NTSC4.43, PAL-M, PAL60: fir 15.75 kHz; fv 60 Hz PAL, SECAM, PAL-N: fir 15.63 kHz; fv 50 Hz				
Optical axis shift		8.5:1	(fixed)	5:1 (fixed)	9:1 (fixed)	
Keystone correction range			3.3 (Vertical: ±30°		
On-screen menu			17 languages: English, French, German, Spanish, Italian, Korean, Russian, Chinese, Japanese, Swedish, Norwegian, Danish, Portuguese, Polish, Hungarian, Czech, and Thai			е,	
Installation			Froi	nt/rear ceiling/desk (menu sele	ction)		
Built-in speakers				1.0 W (monaural) output powe	ſ		
Terminals	COMPUTER 1 IN			D-sub HD 15-pin x 1			
	COMPUTER 2 IN/1 OUT		D-sub HD 15-pin)	x 1 (input/output selectable using	ia on-screen menu)		
	VIDEO IN		RCA pin x 1				
	S-VIDEO IN		Mini DIN 4-pin x 1				
	AUDIO IN		RCA (L-R) x 1 (for VIDEO/S-VIDEO)				
	COMPUTER AUDIO IN	MS (stereo) x 1					
	VARIABLE AUDIO OUT	M3 (stereo) x 1 M3 (stereo) x 1					
	SERIAL	Mis (stere) x 1 D-sub 9-pin x 1 (RS-232C)					
Power cord length	CETTIFIE	2 m (67")					
Cabinet materical		Z III (o 7) Moulded plastic (PC+ABS)					
Dimensions*4 (W x H x D)		368 x 88 x 233 mm (14-1/2' x 3-15/32' x 9-3/16')					
Weight			000 x 00	2.96 kg (6.5 lbs.)	x 0 0, 10)		
Operation environment	Temperature			0°-40°C (32°-104°F)			
operation environment	Humidity			20%-80% (no condensation)			
Wireless LAN	Standard	IEEE802.11b/g		IEEE802.11b/g		IEEE802.11b/g	
	Operation range*5	Approx. 30 m (98'5")	1	Approx. 30 m (98'5")		Approx. 30 m (98'5")	
	Infrastructure mode	WPA-PSK (TKIP/AES), 128/64-bit WEP	_	WPA-PSK (TKIP/AES), 128/64-bit WEP	_	WPA-PSK (TKIP/AES), 128/64-bit WEP	
	Ad-hoc mode	128/64-bit WEP	1	128/64-bit WEP	1	128/64-bit WEP	
Wireless remote control unit	Power supply			3 V DC (AA battery x 2)			
	Operation range*5	Approx. 10 m (32'10" feet) when operated from directly in front of the signal receptor					
	Dimensions (W x H x D)	48 x 163 x 24.5 mm (1-7/8 x 6-13/32" x 31/32")					
Weight		117 g (4.2 oz) (including batteries)					
Supplied accessories	<u> </u>	Power cord, power cord	Power cord, power cord	Power cord, power cord	Power cord, power cord	Power cord, power cord	
F F		secure lock, wireless remote			secure lock, wireless remote		
		control, batteries for remote control, VGA cable,		control, batteries for remote control, VGA cable,	control, batteries for remote control, VGA cable,	control, batteries for remote control, VGA cable,	
		carrying bag, Wireless Manager ME 5.0 (CD-ROM)	carrying bag	carrying bag, Wireless Manager ME 5.0 (CD-ROM)	carrying bag	carrying bag, Wireless Manager ME 5.0 (CD-ROM)	
Optional accessories			ET-LAB80 Renlaci	ement lamp unit, ET-PKB80 Ce	ling mount bracket		
*1: Measurement, measuring conditions, and method of notation all comply with ISO 21118 international standards. *2: Input signals that exceed this resolution will be converted to 1,024 x 768 pixels							

^{*1:} Measurement, measuring conditions, and method of notation all comply with ISO 21118 international standards. *2: Input signals that exceed this resolution will be converted to 1,024 x 768 pixels.
*3: Input signals that exceed this resolution will be converted to 1,280 x 800 pixels. *4: Including protruding parts. *5: Operation range differs depending on the environment.

PT-LB80NTE/LB80E Projection Distance (4:3)

		(-,	
Project size (diagonal)	Projection dis Min (wide)	stance (L) Max (telephoto)	Height from the edge of screen to centre of lens (H)
0.84 m / 33"	-/ -	1.1 m / 3.7′	0.05 m / 0.17′
1.02 m / 40"	1.1 m / 3.8′	1.4 m / 4.5′	0.06 m / 0.21
1.52 m / 60"	1.7 m / 5.7'	2.1 m / 6.9'	0.10 m / 0.32´
2.03 m / 80"	2.3 m / 7.6'	2.8 m / 9.2'	0.13 m / 0.42'
2.54 m / 100"	2.9 m / 9.6'	3.5 m / 11.6′	0.16 m / 0.53′
3.81 m / 150"	4.4 m / 14.4'	5.3 m / 17.5'	0.24 m / 0.79´
5.08 m / 200"	5.9 m / 19.3'	7.1 m / 23.3′	0.32 m / 1.05′
7.62 m / 300"	8.8 m / 29.0'	10.7 m / 35.1'	0.48 m / 1.58′

PT-LB75NTE/LB75E Projection Distance (4:3)

Project size	Projection dis		Height from the edge of screen
(diagonal)	Min (wide)	Max (telephoto)	to centre of lens (H)
0.84 m / 33"	-/ -	1.1 m / 3.7'	0.08 m / 0.28'
1.02 m / 40"	1.1 m / 3.7	1.4 m / 4.5'	0.10 m / 0.33
1.52 m / 60"	1.7 m / 5.6′	2.1 m / 6.8'	0.15 m / 0.50′
2.03 m / 80"	2.3 m / 7.6'	2.8 m / 9.1'	0.20 m / 0.67
2.54 m / 100"	2.9 m / 9.5'	3.5 m / 11.4'	0.25 m / 0.83
3.81 m / 150"	4.3 m / 14.3'	5.2 m / 17.1'	0.38 m / 1.25′
5.08 m / 200"	5.8 m / 19.0'	7.0 m / 22.9'	0.51 m / 1.67
7.62 m / 300"	8.7 m / 28.6′	10.5 m / 34.4'	0.76 m / 2.50′

PT-LW80NTE Projection Distance (16:10)

-	•	•	
Project size (diagonal)	Projection dis Min (wide)	stance (L) Max (telephoto)	Height from the edge of screen to centre of lens (H)
0.84 m / 33"	-/ -	1.1 m / 3.9′	0.05 m / 0.17′
1.02 m / 40"	1.3 m / 4.0′	1.4 m / 4.7	0.06 m / 0.20′
1.52 m / 60"	1.9 m / 6.0'	2.1 m / 7.2'	0.09 m / 0.30′
2.03 m / 80"	2.5 m / 8.0'	2.9 m / 9.6'	0.12 m / 0.40′
2.54 m / 100"	3.1 m / 10.1'	3.6 m / 12.1'	0.15 m / 0.50°
3.81 m / 150"	4.7 m / 15.2′	5.5 m / 18.2'	0.23 m / 0.75′
5.08 m / 200"	6.2 m / 20.3 [′]	7.3 m / 24.3′	0.30 m / 1.00′
7.62 m / 300"	9.3 m / 30.5	11.1 m / 36.5	0.46 m / 1.50′

Notes on use

- The projector uses a high-voltage mercury lamp that contains high internal pressure. This lamp may break, emitting a large sound, or fail to illuminate, due to impact or extended use. The length of time that it takes for the lamp to break or fail to illuminate varies greatly depending on individual lamp characteristics and usage conditions.
- The brightness of the lamp will gradually decrease with use.
 The projector includes consumable parts. The frequency of replacement for the lamp and other con-
- The projector includes consumable parts. The frequency of replacement for the lamp and other consumable parts will increase if the projector is subjected to extended, continuous use. For details, please consult a service representative.

Panasonic



faircom media GmbH * Biggestr.43 * D-57462 Olpe Tel.: +49 (0) 2761 8396 0 Fax: +49 (0) 2761 8396 70 info@faircom-media.de * www.faircom-media.de

Weights and dimensions shown are approximate. Specifications are subject to change without notice. Product availability differs depending on region and country. This product may be subject to export control regulations. UHM is a trademark of Matsushita Electric Industrial Co., Ltd. Intel, Pentium, and Intel Core are trademarks or registered trademarks of Intel Corporation or its substidiaries in the United States and other countries. Microsoft, Windows Vista and Windows are either registered trademarks or trademarks of Microsoft Orop. in the United States and/or other countries. Apple, Mac, Mac OS, and Macintosh are trademarks of Apple Inc., registered in the U.S. and other countries. PowerPC is a trademark of International Business Machines Corporation, registered in the U.S. All other trademarks are the property of their respective trademark owners. Projection images simulated.

Projectors Global Web Site

http://panasonic.net/pavc/projector









All information included here is valid as of March 2008.