



Practical and Easy. A New Level of Wireless Convenience.



Wireless Projection the Easy Way



The PT-LB51NTE's wireless ability completely eliminates the need for PC cable connection. You simply bring in your laptop (with a wireless LAN function) for smooth, hassle-free presentations and flexible room layouts. The supplied Wireless Manager ME 4.5 software makes setup quick and easy, and a host of wireless functions complement projector applications. On top of all this, Panasonic's original Daylight View 2 technology makes the PT-LB51NTE's images easy to see even in brightly lit rooms.

Easy Wireless Projection

Easy Wireless Projection from Multiple PCs

You can make the settings for wireless connection quickly and easily using Wireless Manager ME 4.5 software. When the presentation is finished, Wireless Manager restores the PC to its previous LAN settings, so the PC is ready to reconnect to your LAN. Wireless Manager functions include Live mode and Multi-Live mode. In Live mode, the image projected is identical to the image seen on the PC screen. In Multi-Live mode, you can wirelessly connect with multiple PCs.

Virtual Remote Control

The same graphics used on the projector's remote control can be displayed on the PC screen. This makes it easy to operate the projector right from the PC, without having to use the remote control.

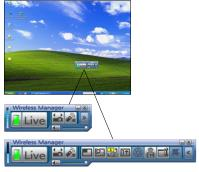


Easy Connection

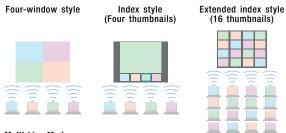
Wireless Manager ME 4.5 greatly simplifies the PC-projector connection procedure. Simply press the "Computer Search" button on the supplied remote control and the projector locates



all live-mode ready PCs in the area. All you do is select the desired PC-to-projector connection.



Wireless Manager Control Panel (Launcher) To begin wireless projection, simply use the control panel (launcher) displayed in the PC window.



Multi Live Mode

The PT-LB51NTE provides a host of convenient wireless functions, including Wireless Prompter (Secondary Display Transmission), selective area transmission and a 16-window index style that lets you project images from up to 16 PCs at the same time. Wireless transmission is possible from one PC to a maximum of eight projectors at a time.



Windows Vista™/Macintosh Compatibility Wireless Manager ME 4.5 is Microsoft® Windows

Vista™ compatible, and also allows wireless projection (in Live mode only) from a Macintosh computer running Mac OS X (v10.4 or later).

More convenient wireless functions

Selective Area Transmission



By using the area select window, you can specify the necessary information alone from the computer screen, and display it on the projection screen.

Wireless Prompter Function (Secondary Display Transmission)



This allows transmission of content other than what's displayed on your PC. For example, you can display text documents on your PC screen while projecting slide from your Microsoft® PowerPoint® presentation*1.

Multiple Source Live Mode

You can simultaneously project a single computer's screen on up to eight projectors. This mode is useful when a number of projectors are installed, for example, in a large conference room, or when holding simultaneous presentations in several con-





- No need for PC cable connection
- Multiple PC connection capability
- · A wide variety of wireless functions



Daylight View 2

Crisp, Clear Images in a Well-Lit Room

Panasonic's Daylight View 2 technology, which helps project sharp, crisp images that are easy to



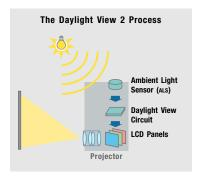
see even in brightly lit rooms. A built-in sensor measures the ambient light, and the halftone colours and brightness level are adjusted accordingly in real-time.





Simulated image when the Daylight View 2 is turned off.

Simulated image when the Daylight View 2 is turned on.



Presentation Flexibility

Easy-to-Use Remote Control

The supplied remote control features a number of wireless projection controls, including Microsoft® PowerPoint® page up/down capability. The control range and distance have been extended compared to previous models, and the buttons are now larger and easier to use.



Equipped with two transmitters for an extended remote control range.

Blackboard Mode

This special picture mode allows the PT-LB51NTE to project images onto an ordinary classroom or conference room blackboard when a projection screen is not available.

Ultra-Lightweight and Compact

At only 1.9 kg, PT-LB51NTE won't weigh you down—even when you're carrying with you a laptop. PT-LB51NTE is 297 mm wide by 210 mm deep—about the size of an A4 sheet of paper—and only 57 mm high. It slips easily into a bag or briefcase.



Rear view



Equipped with two computer (RGB) inputs. The computer (RGB) 2 IN can be switched to computer (RGB) 1 OUT for loop-through monitoring.

Quick Operation

Customisable Function Button

One frequently used function can be assigned to this button on the top panel of the projector for instant, pushbutton use. Select from shutter, auto setup, picture mode, freeze, and index window functions.



Two-Second Speed Start

With Speed Start, the image appears in about two seconds after you press the power button.

Auto Search

When a source is connected and you switch the unit on, it automatically detects what kind of source is connected and begins projection.

Real-Time Keystone Correction

The projector automatically senses if you adjust its angle (vertical direction) during operation and instantly makes whatever keystone correction is necessary for optimum viewing.

Direct Power Off

You can disconnect the power cable and move the projector as soon as your presentation is finished, because the cooling fan keeps operating until the lamp is cooled.



Other Features

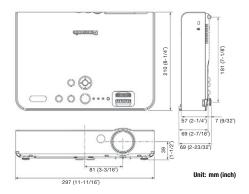
- Operation assistance •Short-throw zoom lens
- Anti-theft features: User password, control panel lock and text superimposing
 Projector Al
- Index Window
 Auto power off
 HDTV compatibility
 Full compatibility with sRGB colour space for accurate colour reproduction (in natural mode)
 Picture mode selection (standard/dynamic/natural)
 3x digital zoom
 Shutter function for image/sound muting
 Selectable 17-language on-screen menu
 Ceiling mountable (option)

Specifications

Power supply	100–240 V AC, 50/60 Hz			
Power consumption	240 W (Approx. 4 W in standby mode with fan stopped)			
LCD panel	4:3 aspect ratio			
Panel size	0.6" (15.24 mm) diagonal			
Display method	Transparent LCD panel (x 3, R/G/B)			
Drive method	Active matrix			
Pixels	786,432 (1,024 x 768) x 3, total of 2,359,296 pixels			
Pixel configuration	Stripe			
Lens	Manual zoom (1:1–1:1.2), manual focus, F 1.6–1.9, f 18.8–22.6 mm			
Lamp	165 W UHM™ lamp			
Colours	Full colour (16,777,216 colours)			
Brightness	2,000 lumens			
Contrast	400:1*1 (full on/full off)			
Scanning frequency				
RGB	Horizontal: 15–91 kHz, Vertical: 50–85 Hz			
YP _B P _R	480i (525i): fr 15.75 kHz; fv 60 Hz, 480p (525p): fr 31.5 kHz; fv 60 Hz			
	576i (625i): fH 15.63 kHz; fv 50 Hz, 576p (625p): fH 31.25 kHz; fv 50 Hz			
	720p (750p): f _H 45 kHz; fv 60 Hz,			
0.15.1 .05.1	1080i (1125i): fH 33.75 kHz; fv 60 Hz, 1080i (1125i): fH 28.125 kHz; fv 50Hz			
S-Video/Video	NTSC, NTSC4.43, PAL-M, PAL60: fix 15.75 kHz; fv 60 Hz, PAL, SECAM, PAL-N: fix 15.63 kHz; fv 50 Hz			
Projection size	33–300 inches/838–7,620 mm diagonally			
Throw distance	1.1 m-11.1 m (3'7'-36'5')			
Optical axis shift	6:1 (fixed)			
Keystone correction range	Vertical: ±30°			
On-screen menu	17 languages: English, French, German, Spanish, Italian, Korean, Russian, Chinese, Japanese, Swedish, Norwegian, Danish, Portuguese, Polish, Hungarian, Czech, and Thai			
Installation				
Built-in speakers	Front/rear ceiling/desk (menu selection) 4 x 2 cm x 1 (oval), 1.0 W (monaural) output power			
Terminals	4 X 2 Cill X 1 (oval), 1.0 W (monaural) output power			
COMPUTER 1 IN	D-sub HD 15-pin x 1			
COMPUTER 2 IN/1 OUT	D-sub HD 15-pin x 1 (input/output selectable using on-screen menu)			
VIDEO IN	RCA pin x 1			
S-VIDEO IN	Mini DIN 4-pin x 1			
AUDIO IN	RCA (L-R) x 1 (for VIDEO/S-VIDEO)			
COMPUTER AUDIO IN	M3 (stereo) x 1 (for COMPUTER 1 and COMPUTER 2)			
VARIABLE AUDIO OUT	M3 (stereo) x 1			
SERIAL SERIAL	Mini DIN 8-pin x 1 (RS-232C)			
Power cord length	2 m (67')			
Cabinet material	Moulded material (PC + ABS)			
Dimensions*2 (W x H x D)	297 x 57 x 210 mm (11-11/16° x 2-7/32° x 8-1/4°)			
Weight	1.9 kg (4.2 lbs.)			
Operating environment	Temperature: 0°-40°C (32°-104°F), Humidity: 20%-80% (no condensation)			
Remote Control Unit	tomporatario. 0 10 0 (62 1011); Hamman). 2010 0010 (10 001100110011)			
Power supply	3 V DC (AA battery x 2)			
Operation range*3	Approx. 15 m (19.2 feet) when operated from directly in front of the signal receptor			
Dimensions (W x H x D)	48 x 163 x 24.5 mm (1-7/8" x 6-13/32" x 31/32")			
Weight	117 g (4.1 oz) (including batteries)			
Wireless LAN	IEEE802.11b/q			
Supplied accessories	Power cord, Wireless remote control, Batteries for remote control, VGA cable, Carrying bag,			
	Wireless Manager ME 4.5 (CD-ROM)			
Optional accessories	ET-LAB50 Replacement lamp unit			
• • • • • • • • • • • • • • • • • • • •	ET-PKB50 Ceiling mount bracket			
	ET-ADSER Serial adapter (DIN 8-pin/D-sub 9-pin)			
	The state of the s			

*1: In Al mode. *2: Legs and protruding parts not included. *3: Operation range differs depending on the environment.

Dimensions



Projection Distance

Projection size	Projection distance (L)		Height from the
(diagonal)	Min (wide)	Max (telephoto)	edge of screen
			to centre of lens (H)
0.84 m / 33°	-/ -	1.1 m / 3.9°	0 - 0.07 m / 0 - 0.2
1.02 m / 40°	1.2 m / 4.0°	1.4 m / 4.7°	0 - 0.09 m / 0 - 0.3
1.27 m / 50°	1.6 m / 5.0°	1.8 m / 5.9°	0 - 0.11 m / 0 - 0.4
1.52 m / 60°	1.9 m / 6.0°	2.1 m / 7.2°	0 - 0.13 m / 0 - 0.4
1.78 m / 70°	2.2 m / 7.0°	2.5 m / 8.4°	0 - 0.15 m / 0 - 0.5
2.03 m / 80°	2.5 m / 8.0°	2.9 m / 9.6°	0 - 0.17 m / 0 - 0.6
2.29 m / 90°	2.8 m / 9.0°	3.3 m / 10.8°	0 - 0.19 m / 0 - 0.6
2.54 m / 100°	3.1 m /10.0°	3.6 m / 12.0°	0 - 0.21 m / 0 - 0.7
3.05 m / 120°	3.7 m /12.0°	4.4 m / 14.5°	0 - 0.25 m / 0 - 0.9
3.81 m / 150°	4.6 m /15.1	5.5 m / 18.1°	0 - 0.32 m / 0 - 1.1
5.08 m / 200°	6.2 m / 20.1	7.3 m / 24.2°	0 - 0.42 m / 0 - 1.4
6.35 m / 250°	7.7 m / 25.1°	9.2 m / 30.3°	0 - 0.53 m / 0 - 1.8°
7.62 m / 300°	9.2 m / 30.2°	11.1 m / 36.4	0 - 0.64 m / 0 - 2.1

Optional Accessories



To use network functions, a PC is required that meets the conditions given below:

OS: Microsoft® Windows® 2000 Professional, Windows® XP Professional, Windows® XP Home Edition, Windows Vista™ Ultimate 32-bit, Windows Vista™ Business 32-bit,

Windows Vista™ Home Premium 32-bit, Windows Vista™ Home Basic 32-bit, Apple Mac OS X 10.4

NOTE: Some functions are not available with Windows Vista™ and Mac OS X.

Web browser: Windows®: Internet Explorer 6.0 or later, or Netscape Communicator 7.0 or later.

Macintosh: Safari 2.0 or later

CPU: Windows®: Intel® Pentium® III or higher, or other compatible processor (800 MHz or

higher is recommended). Macintosh: PowerPC G4 with 800 MHz or more, or Intel®

Core™ Duo with 1.8 GHz or more.

Memory: 256 MB or more (Macintosh: 512 MB or more is recommended)

Free hard disk space: 60 MB or more

CD-ROM drive: CD-ROM drive or DVD drive

Wireless LAN: IEEE 802.11b/g compatible (built-in wireless LAN system or external IEEE 802.11b/g

LAN card must be installed and running normally.)

NOTE: Some IEEE 802.11g/b wireless LAN may not allow connection to the projector.

Visit the **Projectors Global Web Site** shown below for the latest information.

Notes on use

- The projector uses a high-voltage mercury lamp that contains high internal pressure. This lamp may break, emitting a large sound, or fail to illuminate, due to impact or extended use. The length of time that it takes for the lamp to break or fail to illuminate varies greatly depending on individual lamp characteristics and usage conditions.
- The brightness of the lamp will gradually decrease with use.
- The projector includes consumable parts.
 The frequency of replacement for the lamp and other consumable parts will increase if the projector is subjected to extended, continuous use. For details, please consult a service representative.

Ecology-Conscious Design

Panasonic works from every angle to minimise environmental impact in the product design, production and delivery processes, and in the performance of the product itself over its life cycle. The PT-LB51NTE reflects the following ecological considerations.

- No halogenated flame retardants are used in the cabinet.
- No styrofoam is used in the packing materials.
- · Lead-free glass is used for the lens.
- The packing case and operating manual are made from recycled paper.

Panasonic

Projectors Global Web Site

http://panasonic.co.jp/pavc/global/projector









Weights and dimensions shown are approximate. Specifications are subject to change without notice. This product may be subject to export control regulations. UHM is a trademark of Matsushita Electric Industrial Co., Ltd. Intel and Pentium are registered trademarks of Intel Corporation. Microsoft, Windows Vista and Windows are either registered trademarks or trademarks of Microsoft Corp. in the United States and/or other countries. Apple, Mac, Mac OS, Macintosh and Safari are trademarks of Apple Inc., registered in the U.S. and other countries. All other trademarks are the property of their respective trademark owners. Projection images simulated.