


## EX779 DLP® Projector

# Make a bright impact



Crestron RoomView® - RJ45 control and monitoring

Quiet operation – less than 30dB

Portable – carry bag provided for easy transportation

Environmentally friendly design <1W standby mode

Optoma EX779 filter-free design - virtually no maintenance



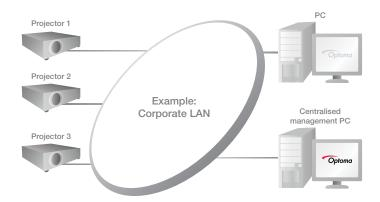
Exceptional brightness, excellent connectivity and amazing colours ensure the Optoma EX779 XGA projector is the perfect choice for any large venue or conference room.

The environmentally friendly EX779 has energy saving features including <1W standby mode and auto power off saving you both time and money. Our unique Optoma Colour and Imager guarantees ensure hassle-free, long-lasting projection.

#### **CRESTRON ROOMVIEW® - NETWORK CONTROL**

RoomView® software provides a custom configurable interface to monitor, manage and control every device in every room remotely from any computer.

- Manage up to 250 projectors at the same time (via master PC)
- Control and alter the projector settings using a simple web browser page
- Instant onscreen display of messages to all projectors
- Set up email alerts for warning messages
- Ideal for large installations in both in the educational and business environments





#### **RS232 CONTROL**

The extensive RS232 command set makes it simple and easy to control the EX779 with any control system.

#### **AMX Compatibility - Dynamic Discovery**

Protocol is incorporated into the EX779. This feature allows for easy installation with AMX control systems.




#### **EXTENSIVE CONNECTIVITY**

This native XGA projector accepts a wide variety of computer and video input signals.

Connectivity includes: HDMI, DVI-D, dual VGA (SCART/ Component via adaptor), S-Video, Composite, VGA-Out, RS232, RJ45 and +12V trigger.

Two audio inputs for individual PC and video connections enable the EX779 to function as an audio switcher and volume controller, thereby eliminating complicated and costly additional audio hardware and cabling.



#### **CLEAR, FOCUSED IMAGES**

DarkChip3™ technology from Texas Instruments produces a stunning 3000:1 contrast ratio for pin sharp graphics and crystal clear text. Crisper whites, ultra-rich blacks makes images come alive and text easier to read - ideal for business and education presentations.



1000:1 contrast ratio

3000:1 contrast ratio

‡Simulated Image

#### **AMAZING COLOURS**

The EX779 incorporates BrilliantColor™ technology to produce stunningly bright images with perfectly balanced life-like colours.

#### **COLOUR AND IMAGER GUARANTEE**

Bright colours and fantastic image quality are guaranteed for an amazing 5 years after purchase - giving piece of mind that the technology inside the Optoma EX779 projector won't fade or degrade.









### VIRTUALLY MAINTENANCE FREE = LOWER COST OF OWNERSHIP

EX779 provides lower cost of ownership, longer life and improved reliability. The filter-free projector design does not require regular filter cleaning or filter replacement, saving you time and money.



#### **ENVIRONMENTALLY FRIENDLY**

The EX779 incorporates energy saving features to conserve power and extend the lamp life:



To achieve the maximum 3000hrs\*\* lamp life time the projector should be operating in STD mode and the shut down timer should be enabled to automatically switch off the projector if it is accidently left on when no longer required. Enabling the <1W Standby mode will ensure the minimum energy consumption when the projector is not being used.

#### **FEATURES**

- Easy lamp replacement from the top cover
- **Direct power on** start up time is significantly reduced as standby mode is passed over which the projector is turned on. The projector will power on when the power cable is inserted into an active power outlet. This eliminates the need to use the 'Power' button on the remote control or the projector keypad.
- **Signal power on** The projector will power on when it receives a signal. This eliminates the need to use the 'Power' button on the remote control or the projector keypad.
- Auto power off if after a pre-determined time the projector does receive a signal, it will turn itself off automatically, conserving power and extending the life of the lamp.
- Key pad lock prevents once enabled unauthorised adjustments ensuring the projector can only be controlled via the remote control.
- +12v Trigger electric screen control
- Customised start up logo
- Easy to use remote with laser pointer, mouse control and direct source selection

#### **EX779 SPECIFICATIONS**

Native Resolution	XGA 1024 x 768				
Brightness - BRIGHT mode	4500 ANSI Lumens				
Contrast	3000:1				
Noise Level	28/30dB (STD/BRIGHT mode)				
Display Technology	Single 0.7" XGA DC3 DMD chip DLP® Technology				
Display Technology	by Texas Instruments				
Throw Ratio	1.8 - 2.11:1 (Projection Distance:Image Width)				
Projection Lens	F/2.6~2.81; f=26.9~29.84mm, 1.15x Manual Zoom				
Projection Distance	1.2 - 12m				
Image Size	0.71 – 8.34m (28.01" - 328.38") Diagonal 4:3				
Offset	112%				
Weight / Dimensions (W x D x H)	3.5 kg / 326 x 259 x 109mm				
Lamp Life**	3000/2000 (STD/BRIGHT mode)				
Remote Control	Full function remote with laser pointer, mouse control				
Tierrote control	and direct source selecting				
INPUTS	HDMI (HDCP) - audio supported				
1141 010	DVI-D - HDMI via adaptor				
	2 x 15 Pin D-Sub VGA (SCART/Component via adaptor)				
	S-Video 4 Pin Mini Din				
	Composite RCA				
	3.5mm Audio Mini Jack - Audio computer inputs				
	Stereo RCA - Audio video inputs				
CONTROL	USB (remote mouse) RS232 - 9 Pin D-sub				
CUNTRUL	RJ45				
OUTPUT	15 Pin D-Sub VGA				
UUIFUI	Stereo Audio Mini Jack				
Accelia	+12v Trigger				
Audio	3W Speaker				
Aspect Ratio	4:3 Native, 16:9 Compatible				
Keystone Correction	± 30° Vertical				
On Screen Display	17 Languages: English, German, French, Italian, Spanish,				
	Portuguese, Polish, Dutch, Russian, Finnish, Swedish,				
	Greek, Norwegian/Danish, Hungarian, Czech,				
O	Turkish & Arabic				
Compatible Resolutions	UXGA, SXGA+, HD, WXGA, XGA, SVGA				
Video Compatibility	PAL SECAM 576i/p, NTSC 480i/p, HD 720p/1080i/1080p				
Uniformity	85%				
Displayable Colours	1.07 Billion				
Horizontal Scan Rate	15 - 91kHz				
Vertical Scan Rate	25 - 85Hz				
Power Supply	100 - 240V, 50 - 60Hz				
Power Consumption	350W BRIGHT mode < 1W Standby mode 290W STD mode < 1W Standby mode				
	290W STD mode < 1W Standby mode				
Operating Conditions	Operating: 5 - 40 C, 85% Humidity (Max),				
-	3000m Altitude (Max)				
Security	Kensington Lock Port, Password Protection				
Standard Accessories	Soft Carry Bag, Lens Cover, AC Power Cord, VGA Cable,				
	Full Function Remote, Batteries x 2, Quick Start Guide,				
	CD User Manual, Warranty Card, WEEE Card				
RoHS	Compliant				
Lamp Warranty	6 months or 1000 hours - whichever comes sooner				
Warranty	Warranty may vary by country. Please see				
-	www.optomaeurope.com or ask your				
	local supplier for details				
Colour Guarantee*	5 Years				
Imager Guarantee***	5 Years				
3D Support	120Hz frame sequential 3D for resolutions up to 720p.				
• •	60Hz field sequential 3D for resolutions up to 480i				
3D Viewing	Requires Optoma DLP® Link™ active shutter glasses				
- ····· <b>9</b>	- sold separately				
3D Compatibility	The 3D features of the EX779 can only be used with				
F 3	compatible 3D content and do not support 3D TV				
	broadcast systems, including the 3D SKY service in the				
	UK, or 3D Blu-ray. Support for these applications may				
	be added in future using additional hardware.				

#### **EASY TO USE REMOTE CONTROL**

#### **EX779 Remote Control**

- 1 Laser
- 2 Remote Mouse
- 3 Page Up/Down Control
- 4 Vertical Keystone Correction
- 5 Volume Control
- 6 Freeze
- 7 AV Mute
- 8 Direct Input Source Selection

#### **EX779 Connections**

- 9 USB (Remote Mouse)
- 10 VGA Out
- 11 VGA 1 SCART & Component
- 12 VGA 2 Component
- 13 DVI-D
- 14 HDMI
- 15 S-Video
- 16 Composite Video
- 17 +12v Trigger
- 18 RJ45
- 19 Audio Out
- 20 RS232
- 21 Audio In (VGA 1, VGA 2 & DVI-D)
- 22 Audio In (S-Video & Composite)
- 23 Kensington™ Lock



#### **Exceptional Connectivity/Multiple Terminals**



Easy to use remote with buttons to change the input sources



Projection Distance (m)	Max. Horizontal Image Size (m)	Min. Horizontal Image Size (m)	Max. Vertical Image Size (m)	Min. Vertical Image Size (m)	Max Diagonal Image Size (m)	Max Diagonal Image Size (inch)	Max. Image Offset (m
1.20	0.67	0.57	0.50	0.43	0.83	32.84	0.06
2.00	1.11	0.95	0.84	0.71	1.39	54.73	0.10
2.50	1.39	1.18	1.04	0.89	1.74	68.41	0.13
3.00	1.67	1.42	1.25	1.07	2.09	82.10	0.15
4.00	2.22	1.90	1.67	1.43	2.78	109.46	0.20
5.00	2.78	2.37	2.09	1.78	3.48	136.83	0.25
6.00	3.33	2.84	2.51	2.14	4.17	164.19	0.30
7.00	3.89	3.32	2.92	2.49	4.87	191.56	0.35
8.00	4.44	3.79	3.34	2.85	5.56	218.92	0.40
9.00	5.00	4.27	3.76	3.21	6.26	246.29	0.45
10.00	5.56	4.74	4.18	3.56	6.95	273.65	0.50
11.00	6.11	5.21	4.59	3.92	7.65	301.02	0.55
12.00	6.67	5.69	5.01	4.28	8.34	328.38	0.60

For guide purposes only

EX779 is capable of 16:9 aspect ratio projection. When projecting a 16:9 image the image sizes, screen height and offset information will differ from the above.

#### Optoma Europe Ltd.

42 Caxton Way, Watford Business Park, Watford, Hertfordshire, UK. WD18 8QZ

#### www.optoma.eu



